

Address \_

email Address

☐ SFI 3-2A/5 ☐ Blue

☐ SFI 3-2A/10 ☐ Red

☐ SFI 3-2A/15 ☐ Grey

☐ SFI 3-2A/20 ☐ Yellow

SUIT RATING SUIT COLOR

Company \_\_\_\_\_

City/State/Zip \_\_\_\_

Phone: Work

☐ SFI 3-2A/1 ☐ Black ☐ Orange ☐ Jacket ☐ Pants

☐ Pink

15835 Corporate Rd N Measuring Instructions: Jupiter, FI 33478

Phone: 844-904-7223 Fax:561626-6783 rjsracing.com

Use cloth measuring tape.

Do **NOT** measure yourself.

Do **NOT** substitute actual measurements with clothing sizes, ESPECIALLY JEANS.

Do **NOT** add or subtract to the measurements, we will add ease according to your desired fit.

Any alterations due to inaccurate measurements will be at the cost of the customer.

- ☐ Standard Sizing Extra Small 4X
- Custom Sized Suit and Additional Charges

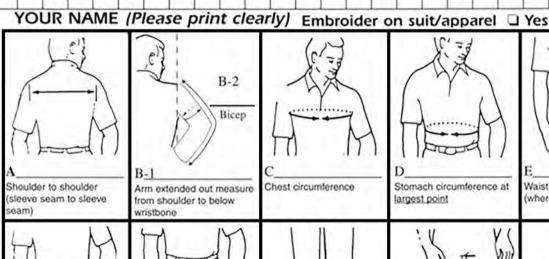
## FIT YOU PREFER \_ Child Grow Room

### Snug ☐ Average Loose

## **CUSTOM OPTIONS** (Extra charge)

- Nascar cuffs Epaulets ☐ Standard ☐ European ☐ Piping Color\_\_\_\_ ☐ White ☐ Child ☐ Child's Age\_\_
  - ☐ Cuff Color White; Black; Red; Blue ☐ Stripe Color\_\_\_\_\_ ☐ Color Quilting 3" Box
  - Custom Embroidery

# ☐ No



SUIT STYLE

☐ Purple ☐ Male ☐ Female

☐ 1-Piece ☐ 2-Piece

CLASSIC STYLE

D ELITE STYLE

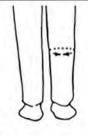




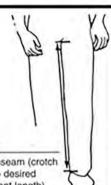
Hip circumference at largest point



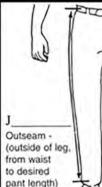
Thigh circumference (about 2" below crotch)



Calf circumference (about 1/2 way between knees & ankle)

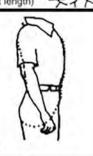


Inseam (crotch to desired pant length)

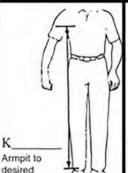




In back, bone at base of neck to center of belt




Hollow at base of neck in front down through crtoch to base of neck.




pant length

Neck

In front, hollow at base of neck to middle of beltbuckle





Weight